Hypothesis: Muon Radiation Dose and Marine Megafaunal Extinction at the End-Pliocene Supernova

Adrian L. Melott,¹ Franciole Marinho,² and Laura Paulucci³

Abstract

Considerable data and analysis support the detection of one or more supernovae (SNe) at a distance of about 50 pc, ~ 2.6 million years ago. This is possibly related to the extinction event around that time and is a member of a series of explosions that formed the Local Bubble in the interstellar medium. We build on previous work, and propagate the muon flux from SN-initiated cosmic rays from the surface to the depths of the ocean. We find that the radiation dose from the muons will exceed the total present surface dose from all sources at depths up to 1 km and will persist for at least the lifetime of marine megafauna. It is reasonable to hypothesize that this increase in radiation load may have contributed to a newly documented marine megafaunal extinction at that time. Key Words: Muons—Supernovae—Mass extinctions—Megafauna. Astrobiology 19, xxx-xxx.

1. Introduction

T HERE IS NOW CONSIDERABLE confirmatory evidence from multiple sources for a supernova (SN) or series of up to 10 SNe thereof for the past ~ 8 My (Knie *et al.*, 2004; Binns *et al.*, 2016; Breitschwerdt *et al.*, 2016; Fimiani *et al.*, 2016; Fry *et al.*, 2016; Ludwig *et al.*, 2016; Mamajek, 2016; Melott, 2016; Wallner *et al.*, 2016; Erlykin *et al.*, 2017). The strongest signal is of an event ~2.5 Ma, which coincides within the uncertainties to the Pliocene–Pleistocene (PP) boundary at which there was elevated extinction, qualifying as a mass extinction by at least one set of criteria (Melott and Bambach, 2014). This extinction included a major megafaunal extinction that was more severe in coastal waters (Pimiento *et al.*, 2017).

The possible terrestrial effect of a nearby SN has long been of interest. A major modern attempt to computationally approach the problem was published by Gehrels *et al.* (2003), and emphasized the effect of stratospheric ozone (O₃) depletion and concurrent ultraviolet-B (UVB) increase at Earth's surface as a mechanism for change. Benitez *et al.* (2002) noticed the proximity of the SN timing to the PP extinction and proposed the ultraviolet (UV) mechanism as related to the extinction. However, there was also awareness of the effect of muons on the subsurface from cosmic ray (CR) showers (Marinho *et al.*, 2014). All of these works were limited by a relative lack of information on source electromagnetic and CR emissions. More recently, new information on prompt and early emissions from SNe as well as the timing and distance of relatively recent proximate SNe was used as input in a series of computations (Melott *et al.*, 2017). We use terrestrial muon flux from this study as an input to propagate effects into the ocean.

2. Base Study Methods and Conclusions

The work here is a follow-on to a recent fairly comprehensive study (Melott et al., 2017) modeling the best available information on the event indicated by recent data (Knie et al., 2004; Binns et al., 2016; Breitschwerdt et al., 2016; Fimiani et al., 2016; Fry et al., 2016; Ludwig et al., 2016; Mamajek, 2016; Melott, 2016; Wallner et al., 2016). We summarize the assumptions, methods, and results in this study, but the reader is referred to the original publication (Melott et al., 2017) for detailed information. An SN of type IIP is assumed to have taken place about 2.6 Ma, at a distance of 50 pc. We assume that the SN injects instantaneously the CR energy 2.5×10^{50} erg with source spectrum $Q(E) \sim E^{-2.2} \exp(-E/E_c)$ and cutoff energy $E_c = 1$ PeV. We further assume that both the SN and Earth are within the Local Bubble, having been already formed by SNe earlier in the series (Breitschwerdt et al., 2016). The magnetic field in the Local Bubble is assumed to have been largely expelled and residing within the walls of this structure; the internal remnant field is turbulent with strength $B = 0.1 \mu G$. Under

¹Department of Physics and Astronomy, University of Kansas, Lawrence, Kansas.

²Universidade Federal de São Carlos, Araras, Brazil.

³Universidade Federal do ABC, Santo André, Brazil.

these conditions, the CR propagation is essentially diffusive and no major anisotropy in the direction of arrival is expected. A power law spectrum was associated with the turbulent magnetic field that leads to a diffusion coefficient of CRs after leaving the SN remnant to behave as $D(E) \propto E^{1/3}$ for $E \gg E_c$. All this results in a CR intensity of I $\propto Q(E)/(Dt)^3 \exp(-(-r/Dt)^2)$. Our results imply a much larger CR flux than estimated in a previous study (Gehrels *et al.*, 2003), which lacked information recently available. The flux we find at 50 pc is comparable with but has higher energy CRs than assumed in that previous study. The effects are correspondingly greater at Earth's surface and in the oceans.

A second step was the convolution of the galactic cosmic rays spectrum with an updated version of the tables from Atri and Melott (2011) designed for the calculation of the muon fluxes on Earth's surface. Those tables were originally obtained by performing simulations of the propagation of primary particles with fixed energy on the top of the atmosphere using the CORSIKA software (Pierog *et al.*, 2017), which is a specific code for simulating air showers that allows the use of the EPOS model for high-energy hadronic interactions and FLUKA model for the low-energy hadronnucleons interactions ($\leq 100 \text{ GeV}$). A conservative lower end of 10 GeV was chosen for the proton primaries as simulation results are known to match available atmospheric muon flux data well (Hebbeker and Timmermans, 2002).

It is interesting to note that the Gauss–Matuyama boundary (Cox and Dalrymple, 1967), when a reversal of the magnetic poles on Earth took place, also happened around 2.6 Ma ago meaning that the geomagnetic field at the time could be substantially lower than the current value in the first few thousand years (Clement, 2004) after the SN event. This would increase the amount of low-energy muons (up to ~ 3 GeV) at the surface during this period, accounting for a higher dose than that calculated here in the ocean's shallow waters (first ~ 15 m of water), making a stronger case for the proposed hypothesis but not affecting our numerical estimates as depth increases.

It was found, based on more recent observations, that the immediate flux of gamma rays, X-rays, and UV photons from 50 pc is too small to be significant. It was found that

the flux of blue light from the remnant is large enough to be detrimental to wildlife if in the night sky, but only for a timescale of order 1 month, too short to be visible in the fossil record.

CR propagation in the turbulent field leads to a timedependent flux at Earth. We reproduce here as Figure 1, Figure 1B from the work of Melott *et al.* (2017). The units of this figure are adjusted so that equal areas under the curve correspond to equal energy flux at Earth. The zero of time is taken to be the arrival of the first prompt photons at Earth. Finally, the boundary conditions are taken to be open, so that the CRs continue past Earth. However, in the case of the Local Bubble, the CRs should reflect off the boundary of the region, and establish an approximately steady-state inside the region. The flux shown exceeds the current "galactic cosmic ray" flux at Earth by more than two orders of magnitude at PeV energies.

For many decades, the dominant effect considered for terrestrial life from a nearby SN was O₃ depletion. Highenergy photons and CR can ionize and dissociate molecules in the atmosphere, notably N2. Through a complicated chain of chemical reactions (Thomas, 2005), the resultants catalyze the depletion of O_3 with a recovery timescale of 5–10 years after the ionizing flux ends. In the recent study, the CR flux was taken to be constant at the level of 100 years. In this case, a globally averaged ozone depletion of order 25% was established as the equilibrium result (Melott et al., 2017). It was estimated that this would result in an $\sim 50\%$ increase in UVB at the surface. This is much larger than the few percentage increase induced by chlorofluorocarbons in the recent past. It would no doubt be detrimental, but not a mass extinction level event. Rainout would contribute a slow but steady addition of nitrate fertilizer to the ground (Gehrels et al., 2003). Ionization in the troposphere might contribute to an increase in cloud-to-ground lighting (Chilingarian et al., 2017), but consideration of this is beyond the scope of this article.

Radiation on the ground will consist primarily of neutrons and muons. Although the neutron flux increased, the amount at ground level would constitute a very small radiation dose. The tables of Atri and Melott (2011) were convolved with

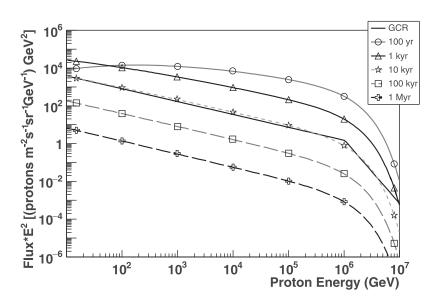


FIG. 1. This is a very slightly modified reproduction of Figure 1B from Melott *et al.* (2017), the time-dependent cosmic ray flux at the Earth from a SN at 50 pc, propagating diffusively through a tangle 0.1 μ G magnetic field. It takes 10,000 years for the flux to return to normal levels (solid black line). However, a steady state would be reached inside the Local Bubble with magnetic field compressed into the walls. Reproduced courtesy American Astronomical Society. GCR, galactic cosmic rays; SN, supernova.

MUONS AND MEGAFAUNAL EXTINCTION

the resultant CR spectra to determine muon flux on the ground. This muon dose was found to increase by a factor of \sim 150 at the 100 year CR flux level, and would build up to ~ 1 Sv per 30 years, which would have a substantial effect on the cancer and mutation rates. Overall, this is ~ 14 times higher than the average total radiation dose from all sources currently experienced on Earth's surface. A quantitative risk assessment for marine megafaunal species due to the CR flux level increase is not possible as there are no specific studies available. However, the risk estimation as a function of dose is a relatively developed procedure for human beings in cases of doses more than several 100 mSv with acute and chronic exposures for solid tumors. For instance, the NCI radiation risk assessment tool indicates an excess lifetime risk of developing cancer of 16-40% with respect to the expected baseline future risk for a 1 Sv chronic exposure for 30 years with a 90% confidence interval (C.L.) (Gonzalez et al., 2012). Larger and longer lived organisms will experience a greater relative increase in radiation dose, which may be related to a marine megafaunal extinction at the PP boundary where 36% of the genera were estimated to become extinct (Pimiento et al., 2017).

We note that muons will dominate the dose at the ground and the ocean (UNSCEAR Report, 1996; O'Brien *et al.*, 1998; Simonsen *et al.*, 2000). They produce the largest ionizing dose of any secondary component from CRs (Marinho *et al.*, 2014) and this effect will increase with depth in the ocean. Therefore, it is appropriate to focus on the muon dose.

3. Computing the Muon Dose in the Oceans

To estimate the radiation dose caused by CR muons as a function of the depth in the oceans, we employed a 3D Monte Carlo approach to characterize the energy deposition of these particles along their trajectories, using data from Melott et al. (2017) as the initial conditions at the surface of the oceans. For this we used the Geant4 framework (Agostinelli et al., 2003), which provides all functionalities necessary to simulate the radiation-matter interactions in water with a few percentage precision and over the whole energy range considered (Bogdanov et al., 2006). Muons can transfer part of their energy to the material directly or through production of secondary particles close to their trajectory through ionization, Bremsstrahlung, pair production, and nuclear processes, which were all taken into account in our calculations. In this method, the trajectories can be resumed by the occurrence of the particle decay or due to capture at rest. As shown in Marinho et al. (2014), the generated secondaries are mostly electrons and gamma rays and they will likely cause a lateral displacement of $\sim 1 \,\mathrm{m}$ so still typically inside the large volumes we are interested in.

The geometry adopted for the simulation was a water column with 100 km of height and 30 km wide. The starting muon positions were homogeneously sampled within a horizontal area of $2 \times 2 \text{ km}^2$ centered on top of the column to ensure particles always propagating within the material and to avoid unwanted boundary effects. This choice of geometry does not introduce any effect of significance considered its dimensions with respect to Earth's curvature. Propagation directions were sampled according to the muon angular distributions on Earth's surface (Patrignani *et al.*, 2017). After propagating the muons through the material and fixing all with the same initial energy *E*, the average deposited energy per particle $\Delta E'(E,z)$ was calculated in smaller volumes positioned at different *z* depths in the water column. These were block volumes of area $A = 1 \times 1 \text{ km}^2$ also centered in the column *z* axis and with a thin h = 1 m height such that the dose rate due to a flux $\phi(E)$ could be obtained as function of depth. The dose rate was then calculated as

$$D(z) = \int_{E_{min}}^{E_{max}} \frac{\Delta E'(E,z)}{h\rho} \frac{d\phi}{dE} dE,$$

where ρ is the water density and E_{min} and E_{max} configure the energy range of the fluxes as from Melott *et al.* (2017).

4. Results of Muon Computations

Figure 2 shows the values obtained for annual dose as function of depth. The solid black line without markers shows the typical annual dose at the present time. The dose from muons in the ocean exceeds the present dose for 10 kyr with open boundary conditions on the CRs from the SN. It even exceeds the average dose from all sources at Earth's surface for up to 1 kyr depending on depth—for depths from 100 m to 1 km. Again, with the CR confining boundary of the Local Bubble, the dose can be expected to last longer.

Muons' dose can also be characterized as a function of their energy at a certain depth instead of the initial energies at the surface. Figure 3 presents the differential dose as a function of energy for when the flux reaches its maximum (100 years after the SN event) for two different oceanic depths and also at the surface. The differential dose due to the present muon flux at the surface is also shown for comparison. The small contribution to the dose from the very low-energy part of the spectrum (<1 GeV) increases with depth surpassing the surface contribution as can be observed at z = 250 m. This is due to the muons' energy loss as they traverse water, shifting muons at mid energy range to lower energies. This was also noticed in a similar analysis by Marinho et al. (2014). However, this contribution will decrease faster with higher depths such that it goes below the surface curve again at z = 500 m. This energy loss also renders the flattening and decrease of both underwater curves observed up to ~ 100 GeV.

The muon stopping power is within the same order of magnitude across the whole energy range considered in this analysis (Melott et al., 2017) with a steep increase only below the minimum and above the maximum energy values shown (Bogdanov et al., 2006; Patrignani et al., 2017). The simulation indicates that only muons arriving at water surface with energy more than ~ 64 and ~ 125 GeV reach z = 250 m and z = 500 m depths, respectively. This is in agreement with the stopping power estimate of ~ 2.5 MeV/cm for these energies. Muons with energies >200 GeV contribute 24%, 42%, and 52% of the deposited dose for z=0, 250 m, and 500 m, respectively, after 100 years from the SN event. Therefore, high-energy muons can reach deeper in the oceans, they being the more relevant agent of biological damage as depth increases. In contrast, this contribution to the present dose at the surface amounts to only 7.7%.

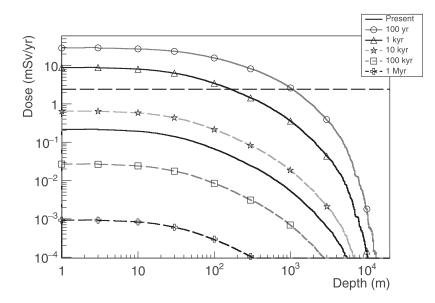


FIG. 2. Estimated annual dose caused by muons in the oceans due to cosmic ray flux from an SN at 50 pc. The horizontal dashed line indicates the current total dose from all sources at Earth's surface while the solid black line without markers indicates current muon's dose in the ocean from the SN as function of depth.

5. Estimates of Biological Effects and the PP Extinction

The PP event qualifies as a mass extinction by one quantitative analysis (Melott and Bambach, 2014), but analysis here is complicated by the fact that there were a number of simultaneous changes, including a marine megafaunal extinction (Pimiento *et al.*, 2017), extinction of bivalves in the western Atlantic area (Stanley, 1986), and extinctions, vegetation changes, and hominid evolution in Africa (deMenocal, 2004).

Causes generally associated with PP are climate change (many glaciations and a generally cooler climate in the Pleistocene) and the closing of the Isthmus of Panama as North and South America joined. The latter caused changes in ocean currents, affecting temperatures and nutrient levels in the Caribbean and western Atlantic Ocean. It also caused an exchange of fauna between North and South America. The two had evolved in isolation from one another, and many extinctions occurred as species out-competed one another. Deforestation in northeast Africa may have been related to climate change. For all these reasons, evaluation of effects from the SN is complicated. The possible rise on the ionization levels on the atmosphere due to the increased CR flux caused by the SN explosion may possibly be connected to climate change (Svensmark *et al.*, 2017), but this is a controversial claim. Here, we are concerned with the effects of the muons.

Muons normally constitute a variable ~10% of the radiation dose on the ground. Figure 2 shows that this dose goes up by more than two orders of magnitude as a result of secondaries from the supernova cosmic rays (SNCRs). The dose from various sources to organisms in the ocean should be less than that on land, due to the short range of various emissions. Alpha particles from ²²Rn, a primary source on land, should be reduced. The mass fraction of this isotope in water above the thermocline (about the top kilometer) is comparable with that in air (Broecker *et al.*, 1967). The muons, which are highly penetrating, will constitute a relatively much larger increase in radiation dose in the upper hundreds of meters of water than they will on land.

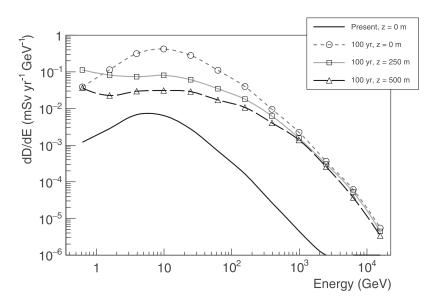


FIG. 3. Estimated differential dose caused by muons in terrestrial oceans due to cosmic ray flux after 100 years from an SN at 50 pc distance for different depths. The present differential dose is shown for comparison.

There will also be a differential effect based on the size of organisms. Again, most natural radiation is not penetrating, and will constitute a surface effect. Muon irradiation will effectively penetrate any organisms, and so constitute a volume effect. Larger organisms are largely self-shielded from most external natural radiation sources, but not from muons. The larger the organism, the larger will be the relative increase in radiation dose.

Although it can be argued that the muons generally constitute a small increase in the radiation dose inducing mutations and cancer (Melott *et al.*, 2017), large organisms in the top few hundred meters of the ocean will experience a much larger relative increase in radiation dose during the period of SNCR irradiation. It is, therefore, tempting to associate this with the PP megafaunal extinction, which was concentrated in coastal waters (Pimiento *et al.*, 2017). Both large size and a habitat in the upper ocean would constitute high risk factors, as the organisms would experience a greater relative increase in radiation dose from the muons.

Acknowledgments

Research support for ALM was provided by NASA under research grant NNX14AK22G. We thank the referees for their comments helpful in clarifying certain aspects of the article.

Author Disclosure Statement

No competing financial interests exist.

References

Agostinelli, S., Allison, J., Amako, K., Apostolakis, J., Araujo, H., Arce, P., Asai, M., Axen, D., Banerjee, S., Barrand, G., Behner, F., Bellagamba, L., Boudreau, J., Broglia, L., Brunengo, A., Burkhardt, H., Chauvie, S., Chuma, J., Chytracek, R., Cooperman, G., Cosmo, G., Degtyarenko, P., Dell'Acqua, A., Depaola, G., Dietrich, D., Enami, R., Feliciello, A., Ferguson, C., Fesefeldt, H., Folger, G., Foppiano, F., Forti, A., Garelli, S., Giani, S., Giannitrapani, R., Gibin, D., Gomez Cadenas, J.J., Gonzalez, I., Gracia Abril, G., Greeniaus, G., Greiner, W., Grichine, V., Grossheim, A., Guatelli, S., Gumplinger, P., Hamatsu, R., Hashimoto, K., Hasui, H., Heikkinen, A., Howard, A., Ivanchenko, V., Johnson, A., Jones, F.W., Kallenbach, J., Kanay, N., Kawabata, M., Kawabata, Y., Kawaguti, M., Kelner, S., Kent, P., Kimura, A., Kodama, T., Kokoulin, R., Kossov, M., Kurashige, H., Lamanna, E., Lampen, T., Lara, V., Lefebure, V., Lei, F., Liendl, M., Lockman, W., Longo, F., Magni, S., Maire, M., Medernach, E., Minamimoto, K., Mora de Freitas, P., Morita, Y., Murakami, K., Nagamatu, M., Nartallo, R., Nieminen, P., Nishimura, T., Ohtsubo, K., Okamura, M., O'Neale, S., Oohata, Y., Paech, K., Perl, J., Pfeiffer, A., Pia, M.G., Ranjard, F., Rybin, A., Sadilov, S., Di Salvo, E., Santin, G., Sasaki, T., Savvas, N., Sawada, Y., Scherer, S., Sei, S., Sirotenko, V., Smith, D., Starkov, N., Stoecker, H., Sulkimo, J., Takahata, M., Tanaka, S., Tcherniaev, E., Safai Tehrani, E., Tropeano, M., Truscott, P., Uno, H., Urban, L., Urban, P., Verderi, M., Walkden, A., Wander, W., Weber, H., Wellisch, J.P., Wenaus, T., Williams, D.C., Wright, D., Yamada, T., Yoshida, H., and Zschiesche, D. (2003) Geant4-a simulation toolkit. Nucl Instrum Methods Phys Res A 506:250-303.

- Benitez, N., Maiz-Apellaniz, J., and Canelles, M. (2002) Evidence for nearby SN explosions. *Phys Rev Lett* 88: 081101.
- Binns, W.R., Israel, M.H., Christian, E.R., Cummings, A.C., de Nolfo, G.A., Lave1, K.A., Leske, R.A., Mewaldt, R.A., Stone, E.C., von Rosenvinge, T.T., and Wiedenbeck, M.E. (2016) Observation of the ⁶⁰Fe nucleosynthesis-clock isotope in galactic cosmic rays. *Science* 352:677–680.
- Bogdanov, A.G., Burkhardt, H., Ivanchenko, V.N., Kelner, S.R., Kokoulin, R.P., Maire, M., Rybin, A.M., and Urban, L. (2006) Geant4 simulation of production and interaction of Muons. *IEEE Trans Nucl Sci* 53:513–519.
- Breitschwerdt, D., Feige, J., Schulreich, M.M., de Avillez, M.A., Dettbarn, C., and Fuchs, B. (2016) The locations of recent SNe near the Sun from modelling ⁶⁰Fe transport. *Nature* 532:73–76.
- Broecker, W.S., Li, Y.H., and Cromwell, J. (1967) Radium-226 and radon 220: concentration in Atlantic and Pacific Oceans. *Science* 158:1307–1310.
- Chilingarian, A., Chilingaryan, S., Karapetyan, T., Kozliner, L., Khanikyants, Y., Hovsepyan, G., Pokhsrayan, D., and Soghomonyan, S. (2017) On the initiation of lightning in thunderclouds. *Sci Rep* 7:1371.
- Clement, B.M. (2004) Dependence of the duration of geomagnetic polarity reversals on site latitude. *Nature* 428: 637–640.
- Cox, A. and Dalrymple, G.B. (1967) Geomagnetic polarity epochs; Nunivak Island, Alaska: *Earth Planet Sci Lett* 3:173–177.
- deMenocal, P.B. (2004) African climate change and faunal evolution during the Pliocene–Pleistocene. *Earth Planet Sci Lett* 220:3–24.
- Erlykin, A.D., Machavariani, S.K., and Wolfendale, A.W. (2017) The Local Bubble in the interstellar medium and the origin of the low energy cosmic rays. *Adv Space Res* 59: 748–750.
- Fimiani, L., Cook, D.L., Faestermann, T., Gómez-Guzmán, J.M., Hain, K., Herzog, G., Knie, K., Korschinek, G., Ludwig, P., Park, J., Reedy, R.C. and Rugel G. (2016) Interstellar ⁶⁰Fe on the surface of the Moon. *Phys Rev Lett* 116:151104.
- Fry, B.J., Fields, B.D., and Ellis, J.R. (2016) Radioactive iron rain: transporting ⁶⁰Fe in SN dust to the ocean floor. *Astrophys J* 827:48.
- Gehrels, N., Laird, C.M., Jackman, C.H., Cannizzo, J.K., Mattson, B.J., and Chen, W. (2003) Ozone depletion from nearby SNe. *Astrophys J* 585:1169–1176.
- Gonzalez, A.B., Apostoaei, A.I., Veiga, L.H.S., Rajaraman, P., Thomas, B.A., Hoffman, F.O., Gilbert, E., and Land, C. (2012) RadRAT: a radiation risk assessment tool for lifetime cancer risk projection. *J Radiol Prot* 32:205.
- Hebbeker, T. and Timmermans, C. (2002) A compilation of high energy atmospheric muon data at sea level. Astropart Phys 18:107–127.
- Knie, K., Korschinek, G., Faestermann, T., Dorfi, E.A., Rugel, G., and Wallner, A. (2004) ⁶⁰Fe anomaly in a deep-sea manganese crust and implications for a nearby SN source. *Phys Rev Lett* 93:171103.
- Ludwig, P., Bishop, S., Egli, R., Chernenko, V., Deneva, B., Faestermann, T., Famulok, N., Fimiani, L., Gómez-Guzmán, J.M., Hain, K., Korschinek, G., Hanzlik, M., Merchel, S., and Rugel G. (2016) Time-resolved 2-million-year-old SN activity discovered in Earth's microfossil record. In

Proceedings of the National Academy of Sciences (PNAS) 113, edited by E. Bard, National Academy of Sciences, pp. 201601040.

- Mamajek, E.E. (2016) A Pre-Gaia Census of Nearby Stellar Groups. In Proceeding of IAU Symposium 314, Young Stars & Planets Near the Sun, 21, edited by J.H. Kastner, B.Stelzer, and S.A. Metchev, Cambridge University Press, Cambridge, pp. 21–26.
- Marinho, F., Paulucci, L., and Galante, D. (2014) Propagation and energy deposition of cosmic rays' muons on terrestrial environments. *Int J Astrobiol* 13:319–323.
- Melott, A.L. (2016) SNe in the Neighbourhood. *Nature* 532: 40–41.
- Melott, A.L. and Bambach, R.K. (2014) Analysis of periodicity of extinction using the 2012 geological timescale. *Paleobiology* 40:177–196.
- Melott, A.L., Thomas, B.C., Kachelrieß, M., Semikoz, D.V., and Overholt, A.C. (2017) A SN at 50 pc: Effects on the Earth's Atmosphere and Biota. *Astrophys J* 840:105.
- O'Brien, K., Friedberg, W., Smart, D.F., and Sauer H.H. (1998) The atmospheric cosmic—and solar energetic particle radiation environment at aircraft altitudes. *Adv Space Res* 21: 1739–1748.
- Patrignani, C., Agashe, K., Aielli, G., Amsler, C., Antonelli, M., Asner, D.M., Baer, H., Banerjee, S.W, Barnett, R.M., Basaglia, T., Bauer, C.W., Beatty, J.J., Belousov, V.I., Beringer, J., Bethke, S., Bichsel, H., Biebel, O., Blucher, E., Brooijmans, G., Buchmueller, O., Burkert, V., Bychkov, M.A., Cahn, R.N., Carena, M., Ceccucci, A., Cerri, A., Chakraborty, D., Chen, M.C., Chivukula, R.S., Copic, K., Cowan, G., Dahl, O., D'Ambrosio, G., Damour, T., De Florian, D., De Gouvêa, A., DeGrand, T., De Jong, P., Dissertori, G., Dobrescu, B.A., D'Onofrio, M., Doser, M., Drees, M., Dreiner, H.K., Dwyer, D.A., Eerola, P., Eidelman, S., Ellis, J., Erler, J., Ezhela, V.V., Particle Data Group. (2017) Review of particle physics. *Chin Phys C* 40:100001.
- Pierog, T., Heck, D., and Knapp, J. (2017) CORSIKA (Cosmic Ray Simulations for Kascade) an Air Shower Simulation. Available online at https://www.ikp.kit.edu/corsika/
- Pimiento, C., Griffin, J.N., Clements, C.F., Silvestro, D., Varela, S., Uhen M.D., and Jaramillo, C. (2017) The Pliocene marine megafauna extinction and its impact on functional diversity. *Nat Ecol Evol* 1:1100–1106.

- Simonsen, L.C., Wilson, J.W., Kim, M.H., and Cucinotta, F.A. (2000) Radiation exposure for human Mars exploration. *Health Phys* 79:515–525.
- Stanley, S.M. (1986) Anatomy of a regional mass extinction: Plio-Pleistocene decimation of the Western Atlantic Bivalve Fauna. *Palaios* 1:17–36.
- Svensmark, H., Enghoff, M.B., Shaviv N.J., and Svensmark, J. (2017) Increased ionization supports growth of aerosols into cloud condensation nuclei. *Nat Commun* 8:2199.
- Thomas, B.C. (2005) Gamma-ray bursts and the earth: exploration of atmospheric, biological, climatic, and biogeochemical effects. *Astrophys J* 634:509–533.
- UNSCEAR Report. (1966) Report of the United Nations Scientific Committee on the Effects of Atomic Radiation. In *Radiation from Natural Sources*, UNSCEAR (United Nations Scientific Committee on the Effects of Atomic Radiation) report, Annex A, U.N., New York, pp. 6–49.
- Wallner, A., Feige, J., Kinoshita, N., Paul, M., Fifield, L.K., Golser, R., Honda, M., Linnemann, U., Matsuzaki, H., Merchel, S., Rugel, G., Tims, S.G., Steier, P., Yamagata, T., and Winkler, S.R. (2016). Recent near-Earth SNe probed by global deposition of interstellar radioactive ⁶⁰Fe. *Nature* 532:69–72.

Address correspondence to: Adrian L. Melott Department of Physics and Astronomy University of Kansas 1251 Wescoe Drive, No. 1082 Lawrence, KS 66045

E-mail: melott@ku.edu

Submitted 10 May 2018 Accepted 17 October 2018

Abbreviations Used

CR = cosmic ray PP = Pliocene-Pleistocene SN = supernova UV = ultraviolet